Airport Certification Manual

Minneapolis-St. Paul International Airport (MSP)



Roy Fuhrmann Chief Operating Officer

Metropolitan Airports Commission

Minneapolis-St. Paul International Airport

4300 Glumack Drive Suite 3000 St. Paul, MN 55111

Phone: (612) 726-5525

Fax: (612) 726-5527

Original Date: 12/09/04

Revision Date: 11/25/24

FAA Approval: Pewilliam

FAA Approval: Nov 25 2024




Table of Contents

List of Exhibits	iii
Revision Control Sheet	V
Distribution List	ix
Section 101 – Purpose, Airport Information	101-1
Section 105 – Inspection Authority	105-1
Section 111 – Exemptions	111-1
Section 113 – Deviations	113-1
Section 115 – Falsification, reproduction, or alteration of applications,	115-1
Section 201 – Airport Certification Manual/Revisions	201-1
Section 301 – Records	301-1
Section 303 – Personnel	303-1
Section 305 – Paved Areas	305-1
Section 307 – Unpaved Areas	307-1
Section 309 – Safety Areas	309-1
Section 311 – Marking, Signs, and Lighting	311-1
Section 313 – Snow and Ice Control	313-1
Section 315 – ARFF Index Determination	315-1
Section 317 – ARFF Equipment and Agents	317-1
Section 319 – ARFF Operational Requirements	319-1

Original Date: 12/09/04



Table of Contents

Section 321 – Handling and Storing of Hazardous Substances and Materials	21
Section 323 – Traffic and Wind Indicators	23-1
Section 325 – Airport Emergency Plan	25-1
Section 327 – Self-Inspection Program	27-1
Section 329 – Pedestrians and Ground Vehicles	29-1
Section 331 – Obstructions	31-1
Section 333 – Protection of NAVAIDS	33-1
Section 335 – Public Protection	35-1
Section 337 – Wildlife Hazard Management	37-1
Section 339 – Airport Condition Reporting	39-1
Section 341 – Identifying, Marking, and Lighting Construction	41-1
Section 343 – Noncomplying Conditions	1 3-1
Section 401 – Airport Safety Management System: General Requirements40)1-1
Section 403 – Airport Safety Management System: Implemenation40)3-1

Original Date: 12/09/04



List of Exhibits

Exhibit 101-1 – Reference List

Exhibit 101-2 – Area Chart

Exhibit 303-1 – Organization Chart

Exhibit 305-1 – MSP Movement Area

Exhibit 305-2 – Paved Areas Not Available to Air Carrier Operations

Exhibit 309-1 – Engineered Materials Arresting Systems (EMAS) Maintenance Program

Exhibit 311-1 - Sign Plan

Exhibit 311-2 – Preventive Maintenance Inspection Procedures for PAPIs and Generators

Exhibit 311-3 – Vehicle Service Road Sign Plan

Exhibit 313-1 – Snow and Ice Control Plan

Exhibit 317-1 – ARFF Equipment/Personnel

Exhibit 321-1 – Fuel System Inspection Reports

Exhibit 325-1 – Airport Emergency Plan

Exhibit 327-1 – Daily Self-Inspection Forms

Exhibit 329-1 – MAC Ordinance 127

Exhibit 331-1 – Obstruction Maps

Exhibit 337-1 – Wildlife Hazard Management Plan

Exhibit 339-1 – NOTAM Information

Exhibit 400-1 – Maintenance Corrective Action Form

Original Date: 12/09/04

Revision Date: 11/25/24

FAA Approval: Pewilhim

FAA Approval: Nov 25 2024

Exhibit 500-1 – LOA, Airport Emergency Services at Minneapolis-St. Paul International Airport (MSP)

Exhibit 500-2 – LOA, Land and Hold Short Operations (LAHSO) Procedures

Exhibit 500-3 – LOA, Movement/Non-movement Areas

Exhibit 500-4 – LOA, Runway Lighting for CAT II and III Approaches

Exhibit 500-5 – LOA, Surface Movement Guidance Control System Procedures

Exhibit 500-6 – LOA, Minneapolis Airport Traffic Control Tower Contingency Plan - Temporary Tower

Exhibit 500-7 – LOA, Notification Process by the Metropolitan Airports Commission for Surface Area Notices to Airmen

Exhibit 500-8 – LOA, Reporting Airport Movement Area Conditions and Notification

Exhibit 500-9 – LOA, Notice to Airmen (NOTAM) Notification Responsibility

Exhibit 500-10 – LOA, Runway Safety Areas

Exhibit 500-11 – LOA, Minneapolis Airport Traffic Control Tower Contingency Plan - Temporary Tower - Orange Ramp

Exhibit 500-12 – SMS Implementation Plan Approval Letter

Original Date: 12/09/04

Revision Date: 11/25/24

FAA Approval: Pewithin

FAA Approval: Nov 25 2024

Revision Control Sheet

Revision Number	Revision <u>Date</u>	Revision Contents and/or Remarks						
001	07/01/07	Pages iv - vi, Revision Control Sheet, Distribution List						
001	07/01/07	Page 11-2, Declared Distances & Displaced Thresholds						
001	07/01/07	Page 11-3, safety areas for Taxiways K & L						
001	07/01/07	Page 12-3, 12-4, 12-5, Taxiway reflectors						
001	07/01/07	Page 15-1, & 15-2, paragraph a, vehicles 16 & 17						
001	07/01/07	Page 16-1, items c & e						
001	07/01/07	Page 21-1, 21-2, 21-3, 21-4, 21-5, Pedestrian and Ground Vehicles						
001	07/01/07	Page 24-1, item 3.a						
001	07/01/07	Exhibit 1, Operations Organization Chart						
001	08/15/06	Exhibit 7, Sign Plan						
001	07/01/07	Exhibit 9, Snow Plan						
001	07/01/07	Exhibit 13, Letters of Agreement						
002	01/22/09	Exhibit 7, Updated Sign Plan						
003	03/31/09	Exhibit 9, Snow Plan: Added information related to continuous						
		monitoring and crew resource management.						
004	10/31/10	Complete update of the entire document.						
005	01/01/12	Page 21-1, 21-2, 21-3, 21-4, 21-5, 21-6, Pedestrian and Ground Vehicles						
006	03/18/13	Pages i, iv, Table of Contents and Revision Control Sheet. Pages v-vi, Elimination of Document Control Sheet (page renumbering). Page 4-1, Falsification, reproduction, or alteration of applications, certificates, reports, or records. Page 8-1, 8-2 (format), CEO, Personnel. Page 21-2, 21-4, Pedestrians and Ground Vehicles.						
007	09/15/13	00 -Table of Contents; Sections 9, 11, 12, 15, 16, 20, 24, 26, 27; Exhibits 1, 2, 4, 5-2, 6, 7, 9-1, 9-2, 10, 11, 13-1, 13-2, 14, 16, 17.						
008	07/31/14	00 - Table of Contents, Section 21						
009	08/01/14	Table of Contents, Section 13, Exhibit 9						
010	03/24/2016	Updates to 00 - Table of Contents and Sections 12, 15, 16, 17, 20, and 26 as well as Exhibits 1, 4, 7, 10, 12, 14, and 15. Addition of Exhibit 18.						

Original Date: 12/09/04



Revision Control Sheet (continued)

Revision Number	Revision <u>Date</u>	Revision Contents and/or Remarks
011	09/01/2016	Changes to Sections 13, 20, 26 and Exhibit 9 to incorporate Runway Condition Codes (RCCs) and other changes to Airport Condition Reporting methods.
012	02/11/2018	Updates to 00 - Table of Contents, Sections 9 and 12 and Revised Movement/Non-Movement Area Letter of Agreement in Exhibit 13.
013	05/11/2018	Updates to 00 - Table of Contents, Distribution List, Section 21, Exhibit 1, Exhibit 5, and Exhibit 9
014	08/31/2018	Updates to Table of Contents, Section 11-Safety Areas, Section 12-Marking, Signs and Lighting, Section 15-ARFF Equipment and Agents, Section 17-Handling and Storing of Hazardous Substances and Materials, Exhibit 10-ARFF Equipment/Personnel, Exhibit 16-Preventive Maintenance Procedures for PAPIs and Generators, Exhibit 17-Engineered Materials Arresting System (EMAS) Maintenance Program, Exhibit 18-Fuel System Inspection Reports and Exhibit 19 - Corrective Action Form
015	11/09/2018	Updates to Section 19- Airport Emergency Plan and Exhibit 11- Airport Emergency Plan
016	06/01/2019	Entire document reformatting, and reorganization. Updates to Section 317- ARFF: Equipment and Agents, Section 321 -Handling and Storing of Hazardous Substances and Materials, Exhibit 303-1-Organization Chart, Exhibit 313-1-Snow Plan, Exhibit 317-1-ARFF Equipment/Personnel, Exhibit 327-1-Daily Self-Inspection Forms, Exhibit 339-1-NOTAM Information
017	09/27/2019	Updates to Distribution List, Section 323-Air Traffic and Wind Direction Indicators, Exhibit 311-2-Preventive Maintenance Inspection Procedures for PAPIs and Generators, Exhibit 313-1-1-Snow Plan, 321-1-Fuel System Inspection Reports, Exhibit 327-1-Self-Inspection Forms
018	10/01/20	Updates to Distribution List, Section C of Section 321 and replacement of pages 4 and 5 of Exhibit 321-1 with new training form.
019	11/20/20	Updates to Distribution List, Section 309, Section 311, Section 321, Section 323, Exhibit 305-2, Exhibit 311-2, and Exhibit 500-1
020	12/23/20	Updates to the Table of Contents and the Sign Plan in Exhibit 311-1.

Original Date: 12/09/04



Revision Control Sheet (continued)


Revision <u>Number</u>	Revision <u>Date</u>	Revision Contents and/or Remarks						
020A	06/16/2021	Updates to the Table of Contents, Distribution List, and the Sign Plan in Exhibit 311-1.						
021	6/21/2021	Updated Wildlife Hazard Management Plan in Exhibit 337-1.						
022	3/25/2022	Updated Table of Contents-Distribution List, Section 303, Section 27, Exhibit 309-1, Exhibit 311-2, and Exhibit 327-1.						
023	04/22/2022	Updated Section 311, Section 325, Section 339, Exhibit 325-1 and Exhibit 339-1						
024	08/26/2022	Updated Table of Contents, Section 305, Section 311, Exhibit 313-1, Exhibit 321-1, Exhibit 500-1						
025	11/18/2022	Updated Table of Contents, Section 301, Section 317, Section 335, Exhibit 101-2, and Exhibit 500-10						
026	07/14/2023	Updated Table of Contents, Section 201, Section 311, Section 327, Section 329, and Exhibit 327-1						
027	10/06/2023	Updated Table of Contents Distribution List, Section 313 and Exhibit 313-1.						
028	10/12/2023	Updated Exhibit 325-1, Airport Emergency Plan - Revision 06						
029	12/29/2023	Updated Section 309, Section 317, Section 319, and Exhibit 317-1						
030	01/26/2024	Update to the Sign Plan, Exhibit 311-1						
031	01/31/2024	Updated Exhibit 325-1, Airport Emergency Plan - Revision 07						
032	04/12/2024	Updated Section 337 and Exhibit 337-1, Wildlife Hazard Management Plan						
033	05/30/2024	Updated Table of Contents Distribution List, Exhibit 500-6, and added new Exhibit 500-11.						
034	07/10/2024	Updated Section 317, Exhibit 317-1, and Exhibit 500-6.						
035	09/09/2024	Updated Exhibit 313-1, Snow and Ice Control Plan						
036	09/18/2024	Updated Exhibit 325-1, Airport Emergency Plan						
037	09/19/2024	Added Sections 401, 403, and Exhibit 500-12						
038	11/01/2024	Updated Table of Contents Updated Exhibit 313-1, Snow and Ice Control Plan section 5.7 and Appendices 4, 5, 6, 7, 8, 9, 10, 11 Updated Section 309 page 3 and Exhibit 327-1 page 4						
039	11/25/2024	Updated Table of Contents Updated Section 311 Added Exhibit 311-3						

Original Date: 12/09/04

Revision Date: 11/25/24

FAA Approval: Plewilliam

FAA Approval: Nov 25 2024



Distribution List

- 1. Original ACM
- 2. FAA Airport Certification Inspector
- 3. MAC Executive Director/CEO
- 4. MAC Executive Vice President/COO
- 5. MAC Vice President Management and Operations
- 6. MAC Director of Integrated Operations
- 7. MAC Director of Airport Maintenance and Asset Management
- 8. MAC Director of Terminal and Landside Operations
- 9. MAC Assistant Director of Field Maintenance
- 10. MAC Director of Real Estate and Airline Affairs
- 11. MAC Emergency Manager
- 12. MAC Airport Police Department
- 13. MAC Airport Fire Department
- 14. MAC SMS Manager
- 15. MAC Trades Department
- 16. MAC Field Maintenance Department
- 17. MAC Electrical Department
- 18. MAC Paint Department
- 19. MAC Airport Development Department
- 20. MAC Airside Operations Department
- 21. MAC Emergency Communications Department
- 22. Air Traffic Manager, FAA Air Traffic Control Tower
- 23. Manager, FAA Airways Facilities
- 24. Minnesota State Department of Transportation
- 25. General Manager, Signature Flight Support

Original Date: 12/09/04

Revision Date: 11/25/24 ix



Distribution List

- 26. Station Manager, Air Canada
- 27. Station Manager, WestJet Airlines
- 28. Station Manager, American Airlines
- 29. Station Manager, Southwest Airlines
- 30. Station Manager, Delta Air Lines
- 31. Station Manager, FedEx
- 32. Station Manager, Frontier Airlines
- 33. Station Manager, Icelandair
- 34. Station Manager, UNIFI
- 35. Station Manager, Spirit Airlines
- 36. Station Manager, Skywest Airlines
- 37. Station Manager, Endeavor Airlines
- 38. Station Manager, United Airlines
- 39. Station Manager, Sun Country Airlines
- 40. Station Manager, Alaska Airlines
- 41. Station Manager, DHL
- 42. Station Manager United Parcel Service
- 43. 934th Air Force Reserve
- 44. 133rd Air National Guard
- 45. Swissport
- 46. Station Manager, Denver Air Connection
- 47. Station Manager, Air France/KLM
- 48. Station Manager, Atlas Air
- 49. Station Manager, Allegiant Airlines
- 50. Station Manager, Amazon Air

Original Date: 12/09/04

Revision Date: 11/25/24

FAA Approval: Pewillim

FAA Approval: Nov 25 2024

Distribution List

- 51. Station Manager, Condor Airlines
- 52. Station Manager, Aer Lingus
- 53. Station Manager, Lufthansa

Original Date: 12/09/04

Revision Date: 11/25/24



Χİ

Signs

The Airport will provide and maintain a sign system for air carrier operations in accordance with 14 CFR Part 139.311(b). The Marking and Sign Plan is included in Exhibit 311-1. The signs will meet standards in <u>AC150/5340-18</u>, current edition, Standards for Airport Sign Systems, and sign specifications in <u>AC 150/5345-44</u>, current edition, Specifications for Taxiway and Runway Signs. The airport will provide a vehicle service road sign system for vehicles on the AOA to control access to the movement area. The Vehicle Service Road Sign Plan is included in Exhibit 311-3.

Lighting

The Airport will provide and maintain lighting systems for air carrier operations in accordance with Part 139.311(c) and <u>AC 150/5340-30</u>, current edition, <u>Design and Installation Details for Airport Visual Aids</u>, to meet the specifications for the lowest instrument approach minimums authorized for each runway.

The following lighting systems are provided:

1. Runways:

RUNWAY 04-22

H.I. RUNWAY EDGE LIGHTING SYSTEM LIGHTS PER FAA SPEC. L-862

RUNWAY 12L-30R

H.I. RUNWAY EDGE LIGHTING SYSTEM LIGHTS PER FAA SPEC. L-862

<u>CENTERLINE LIGHTING</u> LIGHTS PER FAA SPEC. L-850

(RUNWAY 12L ONLY)
TOUCHDOWN ZONE LIGHTING
LIGHTS PER FAA SPEC. L-850

RUNWAY 12R-30L

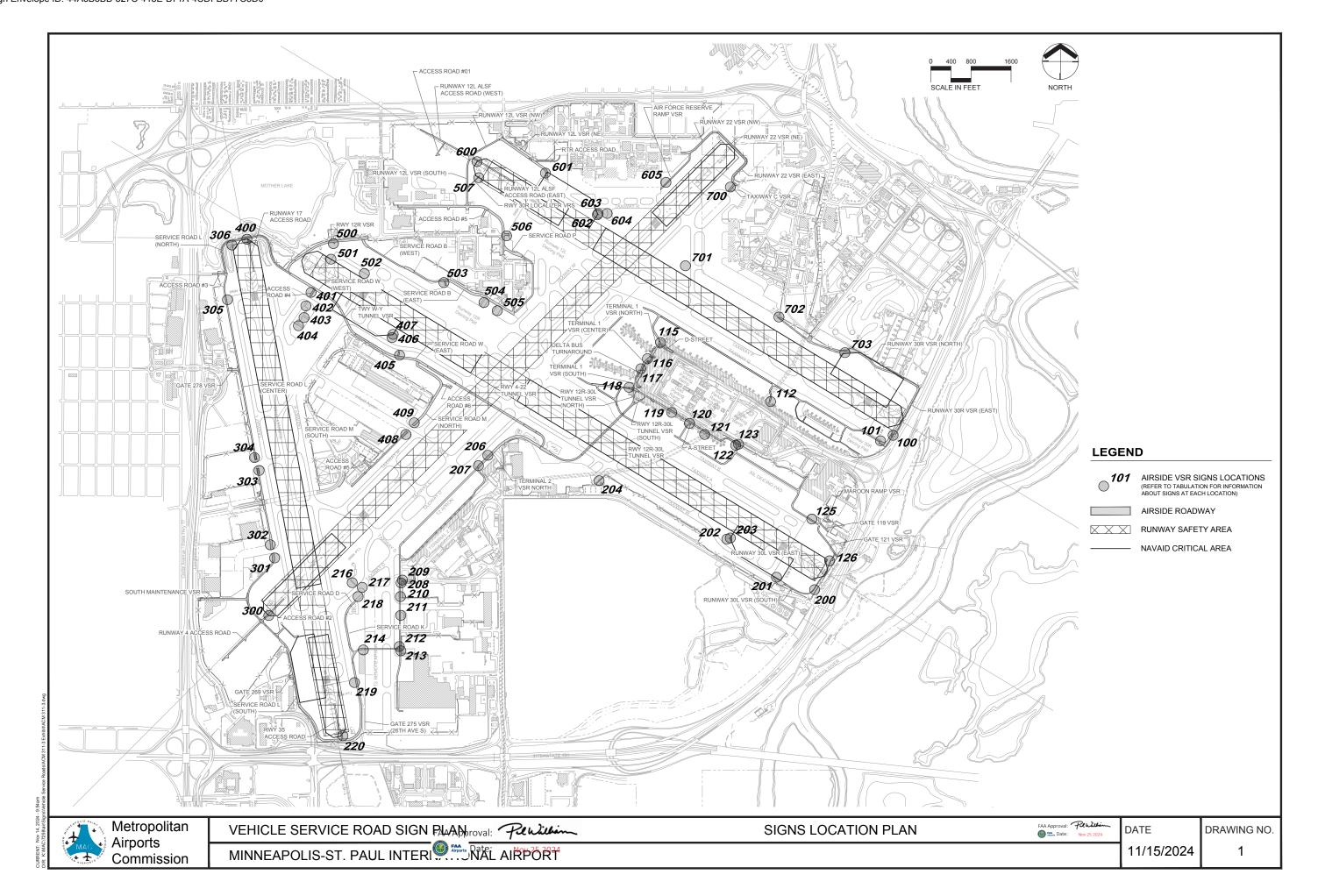
H.I. RUNWAY EDGE LIGHTING SYSTEM

Original Date: 12/09/04

Revision Date: 11/25/24 Section 311, page 2

FAA Approval: Pewillim

FAA Approval: Nov 25 2024



MINNEAPOLIS-ST. PAUL INTERNATIONAL AIRPORT AIRSIDE VEHICLE SERVICE ROAD (VSR) SIGNS TABULATION

							VEHICLES MUST YIELD	EMERGENCY	AUTHORIZED	RUNWAY	RUNWAY		TAXIWAY	TAXIWAY
LOCATION ID	VSR IDENT.	INTERSECTING FACILITY	TRAFFIC DIRECTION BEING CONTROLLED	# OF SIGNS	STOP SIGN	DO NOT PROCEED	TO AIRCRAFT SIGN	VEHICLES ONLY SIGN	VEHICLES ONLY SIGN	IDENTIFICATION SIGN	IDENTIFICATION SIGN MESSAGE	ILS SIGN	IDENTIFICATION SIGN	IDENTIFICATION SIGN MESSAGE
100	RWY 30R ACCESS	12L-30R ILS	NORTHBOUND	3	1	1	0	0	0	0	0.0112007.02	1	0	OTORY INITION ACT
101	T1 APRON ROAD	A-B TXL / RWY 30R DEICING PAD	WESTBOUND	2	1	0	1	0	0	0		0	0	
112	CONCOURSE C APRON ROAD	T1 APRON (GATE C22)	NORTHBOUND	1	0	0	1	0	0	0		0	0	
115	T1 SERVICE ROAD	T1 APRON (CONCOURSE D/E)	NORTHBOUND	1	0	0	1	0	0	0		0	0	
116	T1 SERVICE ROAD	T1 APRON (CONCOURSE E/F)	WESTBOUND	1	0	0	1	0	0	0		0	0	
117	T1 SERVICE ROAD	T1 APRON (CONCOURSE E/F)	WESTBOUND	1	0	0	1	0	0	0		0	0	
118 119	T1 SERVICE ROAD CONCOURSE G APRON ROAD	T1 APRON (CONCOURSE F/G) T1 APRON (G POD 2/3)	WESTBOUND SOUTHBOUND	1 1	0	0	1	0	0	0		0	0	
120	CONCOURSE G APRON ROAD	T1 APRON (G POD 3/4)	SOUTHBOUND	1	0	0	1	0	0	0		0	0	
121	CONCOURSE G APRON ROAD	T1 APRON (G POD 4/5)	SOUTHBOUND	1	0	0	1	0	0	0		0	0	
122	CONCOURSE G APRON ROAD	T1 APRON (GATE G22)	EASTBOUND	2	1	0	1	0	0	0		0	0	
123	TUNNEL ROADWAY	T1 APRON (GATE G22)	WESTBOUND	2	1	0	1	0	0	0		0	0	
125	30L DEICING PAD VSR	RWY 30L DEICING PAD / TWY A1	WESTBOUND	2	1	0	1	0	0	0		0	0	
126 200	RWY 30L ACCESS	12R-30L ILS 12R-30L ILS	SOUTHBOUND NORTHBOUND	3	1	1 1	0	0	0	0		1 1	0	
200	RWY 30L ACCESS TWY W ACCESS	TWY W / W1	WESTBOUND	4	1	1 1	0	0	0	0		1	1	(W1 >)
202	TWY W MTCE	TWYW	SOUTHBOUND	3	1	 	0	0	0	0		0	1	(< W >)
203	TWY W MTCE	TWYW	EASTBOUND	1	0	0	0	0	0	0		1	0	
204	FBO ACCESS	FBO APRON	WESTBOUND	2	1	0	1	0	0	0		0	0	
206	EMERGENCY RESPONSE ACCESS	TWY D	WESTBOUND	4	1	1	0	1	0	0		0	1	(< D >)
207	T2 APRON ROAD	T2 APRON (Gate H16)	SOUTHBOUND	2	1	0	1	0	0	0		0	0	
208	T2 APRON ROAD T2 LOADING DOCK ROAD	T2 APRON (Gate H1) T2 APRON (Gate H1)	NORTHBOUND WESTBOUND	2	1	0	1	0	0	0		0	0	
209 210	SERVICE ROAD S	TXL S2	SOUTHBOUND	2 2	1	0	1	0	0	0		0	0	
211	SERVICE ROAD S	TXL S2	NORTHBOUND	2	1	0	1	0	0	0		0	0	
212	SERVICE ROAD S	T2 REMOTE APRON	SOUTHBOUND	2	1	0	1	0	0	0		0	0	
213	SERVICE ROAD S	T2 REMOTE APRON	NORTHBOUND	2	1	0	1	0	0	0		0	0	
214	SERVICE ROAD K	T2 REMOTE APRON	EASTBOUND	2	1	0	1	0	0	0		0	0	
216	TWY D MTCE	TWY D	SOUTHBOUND	3	1	1	0	0	0	0		0	1	(< D >)
217	TWY D MTCE	TWY D	NORTHBOUND	3	1	1 0	0	0	0	0		0	1	(< D >)
218 219	T2 REMOTE APRON DEICING PAD ACCESS TWY K ACCESS	T2 REMOTE APRON TWY K / K1	EASTBOUND WESTBOUND	3	0	1	0	0	0	0		0	1	(K >)
220	RWY 35 ACCESS	17-35 RSA, ILS	NORTHBOUND	4	1	1	0	0	0	1	(17-35)	1	0	(K >)
300	RWY 4 ACCESS	4-22 RSA, ILS	NORTHBOUND	4	1	1	0	0	0	1	(4-22)	1	0	
301	SERVICE ROAD L	TXL L5	NORTHBOUND	2	1	0	1	0	0	0	, ,	0	0	
302	SERVICE ROAD L	TXL L5	SOUTHBOUND	2	1	0	1	0	0	0		0	0	
303	SERVICE ROAD L	TXL L6	NORTHBOUND	2	1	0	1	0	0	0		0	0	
304	SERVICE ROAD L	TXL L6 TWY L / L10	SOUTHBOUND	2 3	1	0	0	0	0	0		0	0	(1.5)
305 306	TWY L ACCESS RWY 17 MTCE	17-35 RSA, ILS	EASTBOUND SOUTHBOUND	3	1	+ 1	0	0	0	1	(17-35)	1	1 0	(L >)
400	RWY 17 ACCESS	17-35 RSA, ILS	SOUTHBOUND	4	1	1 1	0	0	0	1	(17-35)	1	0	
401	17 DEICING PAD VSR	TWYW	SOUTHBOUND	3	1	1 1	0	0	0	0	(17 00)	0	1	(< W >)
402	17 DEICING PAD VSR	TWY W	NORTHBOUND	3	1	1	0	0	0	0		0	1	(< W >)
403	17 DEICING PAD VSR	TWY Z	EASTBOUND	3	1	1	0	0	0	0		0	1	(< Z >)
404	17 DEICING PAD VSR	TWYZ	EASTBOUND	3	1	1	0	0	0	0		0	1	(< Z >)
405	TWY W MTCE	TWYW	NORTHBOUND	3	1	1 1	0	0	0	0		0	1	(< W >)
406 407	TWY W ACCESS TWY W MTCE	TWY W TWY W	SOUTHBOUND WESTBOUND	3	0	0	0	0	0	0		0 1	0	(< W >)
408	SERVICE ROAD M	TXLT	NORTHBOUND	3	1	0	1	0	0	0		0	1	(< T >)
409	SERVICE ROAD M	TXL T	SOUTHBOUND	3	1	0	1	0	0	0		0	1	(< T >)
500	RWY 12R ACCESS	FORMER TWY A	EASTBOUND	2	1	0	0	0	1	0		0	0	0
501	RWY 12R ACCESS	12R-30L RSA, ILS	SOUTHBOUND	4	1	1	0	0	0	1	(30L-12R)	1	0	0
502	RWY 12R ACCESS	TWY A10	EASTBOUND	3	1	1	0	0	0	0		0	1	(< A10 >)
503	12R DEICING PAD VSR	TWY B	SOUTHBOUND	3	1	1	0	0	0	0		0	1 1	(< B >)
504 505	EMERGENCY RESPONSE ACCESS 12R DEICING PAD VSR	TWY B	SOUTHBOUND SOUTHBOUND	3	1 1	1 1	0	0	0	0		0	1	(< B >) (< B >)
506	12L DEICING PAD VSR	TWY Q / P10	EASTBOUND	3	1	1 1	0	0	0	0		0	1	(< Q >)
507	RWY 30R LOCALIZER MTCE	12L-30R RSA, ILS	NORTHBOUND	3	1	1 1	0	0	0	0		1	0	(142)
600	RWY 12L ACCESS	12L-30R RSA, ILS	EASTBOUND	4	1	1	0	0	0	1	(12L-30R)	1	0	
601	RWY 12L SERVICE ROAD	TWYR/R10	EASTBOUND	4	1	1	0	0	0	0	,	1	1	(< R >)
602	TWY R INFIELD MTCE	12L-30R ILS	NORTHBOUND	3	1	1	0	0	0	0		0	1	(< R >)
603	TWY R INFIELD MTCE	12L-30R ILS	WESTBOUND	1	0	0	0	0	0	0		1	0	(18:)
604 605	TWY R INFIELD MTCE AIRFORCE RESERVE RAMP ACCESS	TWY R AIR FORCE RESERVE APRON	NORTHBOUND WESTBOUND	3	0	0	0 1	0	0	0		0	0	(< R >)
700	TWY C ACCESS	APRON	SOUTHBOUND	2	1	0	1	0	0	0		0	0	
700	TWY G MTCE	TWY G	EASTBOUND	3	1	1	0	0	0	0		0	1	(< G >)
702	RWY 30R ACCESS	ANG APRON	WESTBOUND	2	1	0	1	0	0	0		0	0	
703	RWY 30R ACCESS	12L-30R ILS	EASTBOUND	3	1	1	0	0	0	0		1	0	
				•		•			•	•			•	

Metropolitan Airports Commission

VEHICLE SERVICE ROAD SIGN PLAN

SIGNS TABULATION

DATE DRAWING NO. 11/15/2024 2